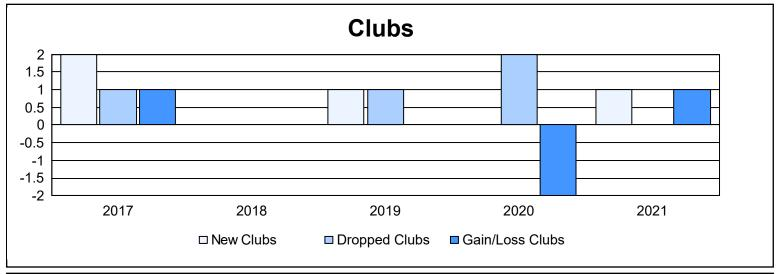
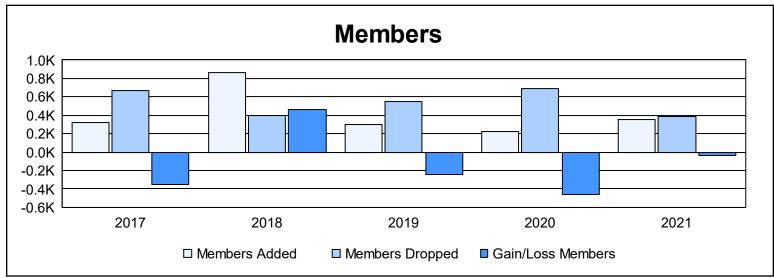
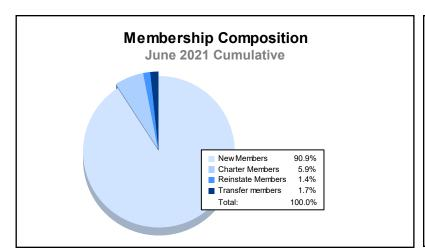
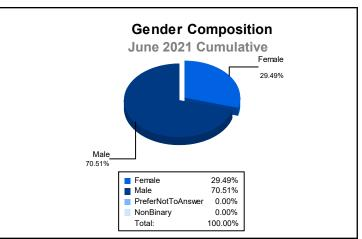
District 333 E As of June 2021 Cumulative

| Year | New Clubs | Dropped Clubs | Gain/ Loss Clubs | New Members | Charter Members | Reinstate Members | Transfer Members | Total Member Added | Total Members Dropped | Gain/ Loss Members |
|-----------|--------------|------------------|------------------------|----------------|--------------------|----------------------|---------------------|--------------------------|-----------------------------|--------------------------|
| 2016-2017 | 2 | 1 | 1 | 249 | 59 | 7 | 1 | 316 | 666 | -350 |
| 2017-2018 | 0 | 0 | 0 | 816 | 0 | 42 | 1 | 859 | 399 | 460 |
| 2018-2019 | 1 | 1 | 0 | 268 | 25 | 4 | 1 | 298 | 546 | -248 |
| 2019-2020 | 0 | 2 | -2 | 213 | 2 | 5 | 3 | 223 | 688 | -465 |
| 2020-2021 | 1 | 0 | 1 | 321 | 21 | 5 | 6 | 353 | 391 | -38 |
| Average | 1 | 1 | 0 | 373 | 21 | 13 | 2 | 410 | 538 | -128 |









MBR0065 Page 2 of 2 8/17/2021 9:42:11AM